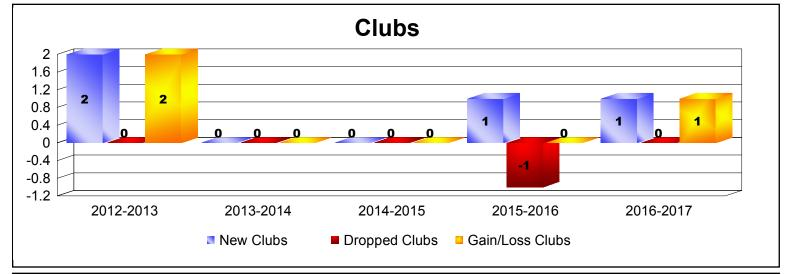
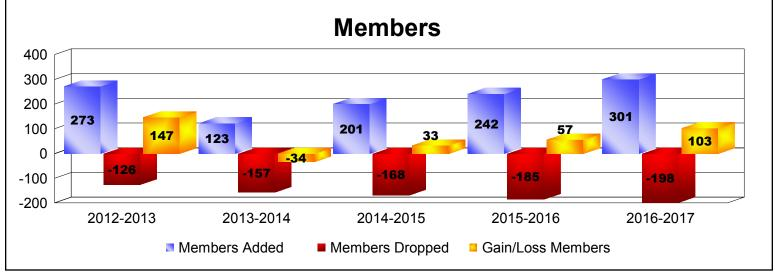
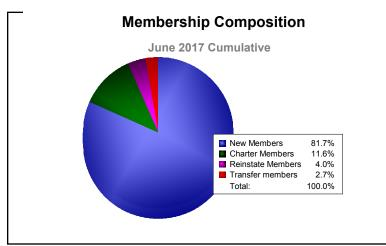
District LB 1

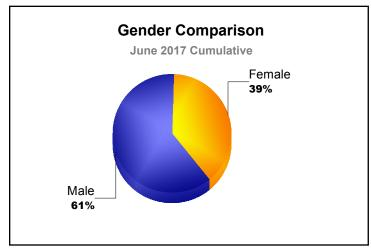
As of June 2017 Cumulative

Year	New Clubs	Dropped Clubs	Gain/ Loss Clubs	New Members	Charter Members	Reinstate Members	Transfer Members	Total Member Added	Total Members Dropped	Gain/ Loss Members
2012-2013	2	0	2	213	48	9	3	273	-126	147
2013-2014	0	0	0	119	0	4	0	123	-157	-34
2014-2015	0	0	0	194	0	0	7	201	-168	33
2015-2016	1	-1	0	188	39	11	4	242	-185	57
2016-2017	1	0	1	246	35	12	8	301	-198	103
Average	1	0	1	192	24	7	4	228	-167	61









MBR0065 Page 1 of 1 7/21/2017 12:53:12PM